Castore suspension 14 (E14)

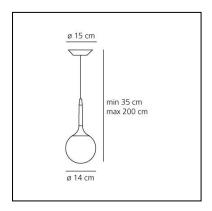
Michele De Lucchi Huub Ubbens



DESCRIPTION

The spherical diffuser design is enhanced by a removable-fitting and tapering luminous stem, that makes a sweet transition from the strong diffuser light to the blind lamp structure area. Ceiling rose and stem in thermoplastic resin, blown glass diffuser.





LUMINAIRE*

- Watt: **5W**

- Voltage: **220V-240V**

- Delivered lumen output: 402lm

- Efficiency: 86%

- Efficacy: 80.46lm/W

- CRI: **80**

 Photometric data may vary depending on the source installed.
Light measurements are provided in relative form and technical lighting calculations may be updated according to the effective source used.

Notes

Adjustment of the luminous intensity only with dimmable bulbs.

FEATURES

- Product Code: **1045110a**

- Colour: White

- Installation: **Suspension**

- Material: Blown glass, polycarbonate

- Series: **Design Collection**

- Environment: Indoor

- Area contract: **Hospitality, Retail, Residential**

- Emission: **Diffused**

- design by: Michele De Lucchi, Huub Ubbens

DIMENSIONS

Height: 300 mmDiameter: 140 mm

- Base Diameter: 150 mm

- Max Height from ceiling: 2000 mm

- Glow Wire Test: 850°

SOURCES NOT INCLUDED

- Category: **LED RETROFIT**

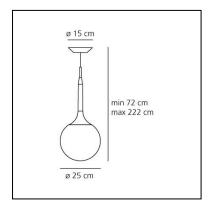
Number: 1Watt: 6WSocket: E14



Castore suspension 25

Michele De Lucchi Huub Ubbens





LUMINAIRE*

- Watt: **12W**

- Voltage: **220V-240V**

- Delivered lumen output: 1227lm

- Efficiency: 81%

- Efficacy: **102.25lm/W**

- CRI: **80**

 Photometric data may vary depending on the source installed.
Light measurements are provided in relative form and technical lighting calculations may be updated according to the effective source used.

Notes

Adjustment of the luminous intensity only with dimmable bulbs.

DESCRIPTION

The spherical diffuser design is enhanced by a removable-fitting and tapering luminous stem, that makes a sweet transition from the strong diffuser light to the blind lamp structure area. Ceiling rose and stem in thermoplastic resin, blown glass diffuser.

FEATURES

- Product Code: **1053010A**

- Colour: White

- Installation: **Suspension**

- Material: Blown glass, polycarbonate

- Series: **Design Collection**

- Environment: Indoor

- Area contract: **Hospitality, Retail, Residential**

- Emission: **Diffused**

- design by: Michele De Lucchi, Huub Ubbens

DIMENSIONS

Height: **720 mm**Diameter: **250 mm**

- Base Diameter: **150 mm**

- Max Height from ceiling: 2220 mm

- Glow Wire Test: 750°

SOURCES NOT INCLUDED

- Category: **LED RETROFIT**

Number: 1Watt: 12WSocket: E27

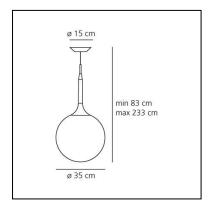


Castore suspension 35

Michele De Lucchi Huub Ubbens



IP20 **(⊕) (Æ) (←)** Dimmerable: **+①**-



LUMINAIRE*

- Watt: 21W

- Voltage: **220V-240V**

- Delivered lumen output: 2077lm

- Efficiency: **85%**

- Efficacy: 98.91lm/W

- CRI: **80**

 Photometric data may vary depending on the source installed.
Light measurements are provided in relative form and technical lighting calculations may be updated according to the effective source used.

Notes

Adjustment of the luminous intensity only with dimmable bulbs.

DESCRIPTION

The spherical diffuser design is enhanced by a removable-fitting and tapering luminous stem, that makes a sweet transition from the strong diffuser light to the blind lamp structure area. Ceiling rose and stem in thermoplastic resin, blown glass diffuser.

FEATURES

- Product Code: **1052010A**

- Colour: White

- Installation: **Suspension**

- Material: Blown glass, polycarbonate

- Series: **Design Collection**

- Environment: Indoor

- Area contract: Hospitality, Retail, Residential

- Emission: **Diffused**

- design by: Michele De Lucchi, Huub Ubbens

DIMENSIONS

Height: 830 mmDiameter: 350 mm

- Base Diameter: 150 mm

- Max Height from ceiling: 2330 mm

- Glow Wire Test: 750°

SOURCES NOT INCLUDED

- Category: **LED RETROFIT**

Number: 1Watt: 21WSocket: E27



Castore suspension 42

Michele De Lucchi Huub Ubbens



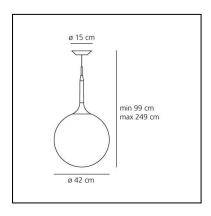












LUMINAIRE*

- Watt: 21W

- Voltage: **220V-240V**

- Delivered lumen output: 2218lm

- Efficiency: 90%

- Efficacy: 105.63lm/W

- CRI: **80**

* Photometric data may vary depending on the source installed. Light measurements are provided in relative form and technical lighting calculations may be updated according to the effective source used

Notes

Adjustment of the luminous intensity only with dimmable bulbs.

DESCRIPTION

The spherical diffuser design is enhanced by a removablefitting and tapering luminous stem, that makes a sweet transition from the strong diffuser light to the blind lamp structure area. Ceiling rose and stem in thermoplastic resin, blown glass diffuser.

FEATURES

- Product Code: **1051010A**

- Colour: White

- Installation: Suspension

- Material: Blown glass, polycarbonate

- Series: **Design Collection**

- Environment: Indoor

- Area contract: Hospitality, Retail, Residential

- Emission: **Diffused**

- design by: Michele De Lucchi, Huub Ubbens

DIMENSIONS

- Height: 990 mm - Diameter: 420 mm

- Base Diameter: 150 mm

- Max Height from ceiling: 2490 mm

- Glow Wire Test: 750°

SOURCES NOT INCLUDED

- Category: **LED RETROFIT**

- Number: 1 - Watt: 21W - Socket: **E27**

