# Cuneo Wall/Floor Anthracite gray

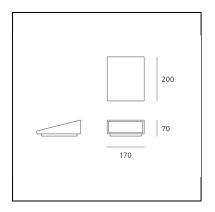
# Klaus Begasse



# **DESCRIPTION**

Lamp installable both on the ground to provide side lighting for drives or spacious areas in gardens, and on walls, to create a wall washer effect. It is possible to install the device with the light pointed either downwards or upwards. Materials: die-cast painted aluminium lamp unit; satin finish diffuser made of satin finish methacrylate; die-cast aluminium wall attachment.

# IP65 □ [ff[ | ▼



### **LUMINAIRE**

- Watt: **15W** 

- Voltage: 220V-240V

- Delivered lumen output: 1022lm

- CCT: **3000K**- Efficiency: **64%** 

Efficacy: 68.11lm/W

- CRI: **80** 

#### **FEATURES**

Product Code: T082720Colour: Anthracite grayInstallation: Floor, Wall

Material: Aluminum, metacrylateSeries: Architectural Outdoor

- Environment: **Outdoor** 

- Area contract: Outdoor, Residential

– Emission: Direct/indirect– design by: Klaus Begasse

#### **DIMENSIONS**

Length: 200 mmWidth: 170 mmHeight: 70 mm

## SOURCES INCLUDED

Category: LedNumber: 1Watt: 12W

Delivered lumen output: **1588lm**Color temperature (K): **3000K** 

- CRI: **80** 

Color Tolerance: MacAdam 3SDCMService Life: L70(6K)=36000h

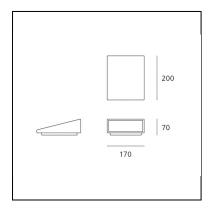


# Cuneo Wall/Floor Gray/white

# Klaus Begasse



# IP65 🔲 [H[ 💌 🔽



### **LUMINAIRE**

- Watt: **15W** 

- Voltage: 220V-240V

- Delivered lumen output: 1022lm

- CCT: **3000K**- Efficiency: **64%** 

Efficacy: 68.11lm/W

- CRI: **80** 

### **DESCRIPTION**

Lamp installable both on the ground to provide side lighting for drives or spacious areas in gardens, and on walls, to create a wall washer effect. It is possible to install the device with the light pointed either downwards or upwards. Materials: die-cast painted aluminium lamp unit; satin finish diffuser made of satin finish methacrylate; die-cast aluminium wall attachment.

#### **FEATURES**

Product Code: T082700Colour: Gray/whiteInstallation: Floor, Wall

Material: Aluminum, metacrylateSeries: Architectural Outdoor

- Environment: **Outdoor** 

- Area contract: Outdoor, Residential

– Emission: Direct/indirect– design by: Klaus Begasse

#### **DIMENSIONS**

Length: 200 mmWidth: 170 mmHeight: 70 mm

## SOURCES INCLUDED

Category: LedNumber: 1Watt: 12W

Delivered lumen output: 1588lmColor temperature (K): 3000K

- CRI: **80** 

Color Tolerance: MacAdam 3SDCMService Life: L70(6K)=36000h

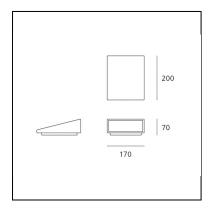


# Cuneo Wall/Floor Rust

# Klaus Begasse







### **LUMINAIRE**

- Watt: **15W** 

- Voltage: 220V-240V

- Delivered lumen output: **1022Im** 

CCT: **3000K**Efficiency: **64%**Efficacy: **68.11lm/W** 

- CRI: **80** 

### **DESCRIPTION**

Lamp installable both on the ground to provide side lighting for drives or spacious areas in gardens, and on walls, to create a wall washer effect. It is possible to install the device with the light pointed either downwards or upwards. Materials: die-cast painted aluminium lamp unit; satin finish diffuser made of satin finish methacrylate; die-cast aluminium wall attachment.

#### **FEATURES**

- Product Code: **T082710** 

- Colour: **Rust** 

- Installation: Floor, Wall

Material: Aluminum, metacrylateSeries: Architectural Outdoor

- Environment: **Outdoor** 

- Area contract: Outdoor, Residential

– Emission: Direct/indirect– design by: Klaus Begasse

#### **DIMENSIONS**

Length: 200 mmWidth: 170 mmHeight: 70 mm

## SOURCES INCLUDED

Category: LedNumber: 1Watt: 12W

Delivered lumen output: **1588lm**Color temperature (K): **3000K** 

- CRI: **80** 

Color Tolerance: MacAdam 3SDCMService Life: L70(6K)=36000h

